

Physiological Responses of General vs. Specific Aerobic Endurance Exercises in Soccer

Hassane Zouhal^{*1ABCDEFG}, PhD; Emmeran LeMoal^{1ABCDEG}, PhD; Del P. Wong^{2CEG}, PhD; Omar BenOunis^{3BDG}, PhD; Carlo Castagna^{4CEG}, PhD; Corentin Dulue^{1BCFG}; Adam L. Owen^{5BG}, PhD; Barry Drust^{6ACDEG}, PhD

Authors' Affiliation:

- Movement, Sport and health Sciences Laboratory (M2S), Rennes 2 University -ENS Cachan, France
- Human Performance Laboratory, Technological and Higher Education Institute of Hong Kong, Hong Kong
- High Institute of Sport and Physical Education, Ksar-Saïd, Manouba University, Tunisia
- School of Sport and Exercise Sciences, University of Rome Tor Vergata, Rome, Italy
- Rangers Football Club, Sports Science Department, Glasgow, Scotland, UK
- Research Institute for Sport and Exercise Sciences, School of Human Sciences, Liverpool John Moores University, Liverpool. UK

Authors' Contribution

Concept / Design
 Acquisition of Data
 Data Analysis / Interpretation
 Manuscript Preparation
 Critical Revision of the Manuscript
 Funds Collection
 Approval of the Article

* Corresponding Author;

Address: Movement, Sport and health Sciences Laboratory (M2S), UFR-APS, Rennes 2 University, Avenue Charles Tillon, CS 24414, 35044 Rennes Cedex, France

E-mail: hassane.zouhal@univ-rennes2.fr

Received: *Oct* 20,2012 **Accepted:** *Apr* 19, 2013 **Available Online:** *May* 06, 2013

Abstract

Purpose: The study aimed to compare the physiological and perceptual responses of two high intensity intermittent aerobic exercises (HIIE), i.e. the 15s/15s exercise and an exercise on the Hoff track (HTE).

Methods: In this within-subject repeated measures study, seven high-level soccer players (Age: 24.1 ± 4.5 yr; Height: 175 ± 0.04 cm; Body mass: 67.9 ± 9.0 kg; % Body fat: 14.2 ± 2.4 %) performed the two exercises with same total duration (25 minutes) in a randomized order: 1) a 15s/15s protocol at 120% of maximal aerobic speed (MAS), and 2) HTE. Heart rate (HR) and oxygen uptake (VO₂) were measured continuously throughout both exercises. The rating of perceived exertion (RPE) was measured 15 min after the end of each exercise. Blood lactate concentration ([La]) was measured at rest before each exercise, between and at the end of each set.

Results: The mean VO₂ during HTE was significantly higher than 15s/15s exercise (39.3±2.3 vs. 36.8±1.9 mL/min/kg, P<0.05. The total O₂ consumed was significantly higher (P<0.05) during HTE (66.8±7.6 L) than during the 15s/15s (62.3±8.6 L). Blood lactate [La] after the first set of HTE was significantly higher than the 15s/15s (12.5±2.0 vs. 10.6±2.0 mmol/L, P<0.05). However, RPE provided by players suggested that the 15s/15s was more intense than the HTE (13±1.8 vs. 11.7±1.4, P<0.05).

Conclusion: Our results demonstrate that VO_2 and [La] were higher during HTE than during the 15s/15s when matched with duration. However, HTE was perceived less intense than 15s/15s. Thus, the use of HTE appears as an effective alternative for fitness coaches to develop aerobic endurance in soccer players.

Key Words: Football; Interval-Training; Aerobic Fitness; Rating of Perceived Exertion

Asian Journal of Sports Medicine, Volume 4 (Number 3), September 2013, Pages: 213-220

INTRODUCTION

S occer is the most popular sport in the world^[1]. The performance in soccer depends on the technical, tactical, psychological and physical components. This sport requires well-developed physical fitness to be successfully played ^[2]. During competitive soccer match-play, elite players cover a distance of 10-12 km ^[1,3-5] at an average intensity close to the anaerobic lactate threshold, being 80-90% of maximal heart rate or 70-80% of maximal oxygen uptake (VO_{2max}) ^[6]. During a game, it is estimated that the aerobic metabolism provides 90% of the total energy

expenditure ^[1,7]. The information from time-motion and physiological analysis shows the importance of the aerobic fitness in soccer.

It is well established that the aerobic endurance capacity is closely related to soccer performance. In 1980, Smaros ^[8] has reported a significant correlation between VO_{2max} and the total distance covered during match play. Moreover, VO_{2max} also affects the number of sprints attempted during a match ^[9]. Furthermore, the importance of VO_{2max} has been reflected by a rank correlation of the most successful teams in the Hungarian 1st division championship ^[10]. In addition, Wislöff et al ^[11] have reported an aerobic power-



success relationship by demonstrating a significant difference between top team and lower team in Norwegian 1st division championship.

In soccer training, many strategies to improve VO_{2max} have been developed. The repetition of high intensity intermittent aerobic exercises (HIIE) in-line (at maximal aerobic speed or supra-maximal aerobic speed) is one of the most widely practiced training methods ^[12,13]. However, many soccer coaches and fitness coaches believe that this kind of exercise is not specific to soccer because there is no soccer technical component.

Other forms of soccer-specific aerobic training have been designed and identified as a similar physiological stimulus to high intensity running such as small-sided games ^[14,15] or a specifically designed soccer track where the player dribbles a soccer ball instead of regular running ^[16,17]. The soccer specific track designed by Hoff et al ^[16] allows simulating actions of soccer such as dribbling and changing direction with the ball. This kind of exercise improves the technical skills and also physical fitness of soccer players representing a gain of time during the training. During the HTE, players have to dribble the ball through the routed obstacles ^[16,18], with established distance of 290 m for one lap.

The use of the Hoff track, which allows the measure of VO₂ during soccer-specific exercise ^[19], may be as effective as aerobic interval training because of similar heart rate responses to a small-sided game ^[16,18]. Two studies have investigated the effects of training on the Hoff track on endurance capacity of young soccer players: Chamari et al ^[18] have demonstrated that in addition of regular training, 4 x 4 minutes of dribbling the ball around the track and 4 x 4 minutes of smallsided games improved VO_{2max} for 12%. In addition, a 10 weeks study of McMillan et al ^[17] have showed that performing high intensity 4 x 4 minutes intervals dribbling a soccer ball around this track together with regular soccer training is effective enough to improve VO_{2max} for 9.4% in elite young soccer players with no negative interference with strength, jumping ability and sprint performance. However, no control groups were investigated in these two studies, which did not allow isolating the influence of training on the Hoff track in the gains of VO_{2max} observed.

It could be useful to determine the physiological and

perceptual solicitations of an HIIE on the Hoff track and to compare it to a traditional model of high intensity aerobic running exercise frequently used in soccer. In training-related studies, increased VO_{2max} of well-trained subjects is generally observed after training at high intensity i.e. 90-100% VO_{2max} ^[20-23]. Therefore, it can be assumed that the percentage of VO_{2max} attained and the time for which it is sustained could serve as a good criterion to judge the effectiveness of the stimulus ^[24].

Up to now in this topic it is known that Hoff track and HIIE are accompanied by an increase of VO_{2max} in soccer players. However, it is still unknown which one is more effective. Thus, the purpose of this study was to compare the physiological and perceptual solicitations of two HIIE: 15s/15s at 120% of maximal aerobic speed (MAS) and an integrated exercise on the Hoff track (HTE). As during the Hoff track there is several accelerations, decelerations, turning and jumping, we hypothesized that the physiological (*e.g.* VO_2 and blood lactate concentration) and perceptual solicitations (Rating of Perceived Exertion (RPE) will be higher during this kind of exercise than the classical HIIE 15s/15s at 120% MAS.

METHODS AND SUBJECTS

Participants:

Seven high-level male soccer players (National level in France) volunteered to participate in this study (Age: 24.1 ± 4.5 yr; Height: 175 ± 0.04 cm; Body mass: 67.9 ± 9.0 kg; % Body fat: 14.2 ± 2.4 %). Prior to participation, the players underwent a medical examination and were fully informed about the experimental procedures and the risk and benefit associated with this research design. All participants signed the written consent prior to the data collection. Players were aware that they could withdraw from the study at anytime without associated penalties.

Protocol:

In this study, we compared the oxygen consumption, blood lactate concentrations and rating of perceived exertion between two high intensity intermittent



aerobic exercises: 15s/15s at 120% of maximal aerobic speed (MAS) and an integrated exercise on the HTE in highly trained soccer players. All players performed three running sessions between April and May on the same outdoor synthetic pitch, separated by 3-7 days. To minimize any effects of diurnal variation, the three testing sessions were conducted within 2 h of the same time of the day. During the first session, the peak oxygen uptake (VO_{2peak}), the peak heart rate (HR_{peak}) and maximal aerobic speed (MAS) for each player were measured. In the second and third sessions, 15s/15s at 120% of MAS (15s/15s) and HTE were performed randomly. The total duration (25 minutes) was the same for the two exercises. This experiment was conducted during the competitive period and there was only one match per week. Players played the match on Sunday and each test was performed on Wednesday or Thursday.

Anthropometry and physiological measures:

Anthropometrical characteristics of all players were determined in laboratory conditions before each session. Body mass was measured to the nearest 0.1 kg with a digital scale (OHAUS, Florhman Park, NJ). Height was measured with a standing stadiometer and recorded with a precision of 1 mm. A recently calibrated Harpenden calliper (Holtain, Cross-well, UK) was used to estimate body fat percentage (%Fat) from four-skinfold thicknesses according to the method of Durnin and Rahaman v^[25]. Fat Free Mass (FFM) was calculated by subtracting total body fat from total body mass.

For each test session, oxygen uptake (VO₂) was recorded continuously by means of a gas exchange telemetric system (VO₂₀₀₀, Medical Graphics, Minnesota, USA). The system is lightweight (~740g) with the main sample unit attached to the back and a battery pack on the chest to minimize the disruption of range of motion during movement. This system has been previously validated using a cart system in our laboratory and by other authors ^[26,27]. Before each test, this system was calibrated using ambient air and two precision reference gases of known concentrations. Data were averaged every 5s for subsequent analysis. During the course of the experiment, the receiving unit was positioned beside the running track in the outdoor stadium. Throughout the exercise, heart rate (HR) was measured and recorded every 5s with a heart rate monitor (Sport Tester S 610i, Polar, Kempele, Finland) for each player.

Maximal graded test:

Each player performed an incremental running Vam Eval test ^[28] to determine HR_{peak} and MAS. The initial speed was 8.5 km.h⁻¹ and increased by 0.5 km.h⁻¹ every minute. During this test, the pace was controlled by sounds emitted through a computer software program to ensure precise control of speed by setting an audible cadence. Each subject was encouraged to exert a maximum effort. The test was stopped when the player could not maintain the required speed. The mean value in VO₂ during the last elapsed minute at this stage was recorded. Achievement was accepted when players fulfilled at least three of the four following criteria: a plateau in VO₂ despite an increase in running speed, a respiratory exchange ratio higher than 1.10, a maximal HR near the age-predicted maximal HR (220-age in year), a blood lactate concentration higher than 8.0 $mmol.L^{-1}$ and the apparent exhaustion of the subjects. MAS (km.h⁻¹) was then defined as the lowest running speed completed during the incremental exercise protocol.

During the second and third sessions, the player engaged in a standardized warm-up consisting of 15min jogging at a low speed, 10-15 min of stretching and three to five 20 to 30m "run-throughs" at increasing speeds. Following stretching, the heart rate monitor and the metabolic harness were placed on the player. At the start line, the participant was given the standard starting commands, at which point they approached the start line and they began the time-trial.

Intermittent exercise in line (15s/15s):

The subjects had to run 4 series of 4 minutes (15s in line at an intensity of 120% of individual MAS interspersed by 15s of passive recovery). Working intensity was at 90–95% of each player's HR_{max} , and 3 min of jogging at 70% of HR_{max} were allowed between series.

Hoff track (HTE):

For this test the subjects had to run 4 bouts of 4 minute work periods dribbling the ball around the designated track (Fig. 1). The player had to reach and maintain a



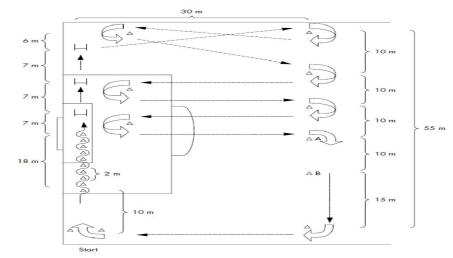


Fig. 1: The soccer specific track adapted from Höff et al. (2002)

heart rate (HR) range from 90 to 95% of HR_{max} , with work periods separated by 3 min of jogging at 70% of HR_{max} . This test was adapted from McMillan et al ^[17].

Blood lactate measurements:

For the measurement of blood lactate concentrations (Microzym-L analyzer, SGI, Toulouse, France), capillary blood samples were obtained from the player's finger in 25 μ l heparinised capillary tubes at rest before each test, 3 minutes after the end of the Vam Eval test, at the end of the warm-up of each intermittent exercise (HTE and 15s/15s) and between each set and five minutes after these two exercises.

Rating of Perceived Exertion (RPE):

Finally, the subject accomplished the RPE based on Borg's scale (20-point scale) 15 minutes after the end of the two exercises. The use of RPE is considered as a good indicator of internal load of soccer ^[29].

Statistical Analyses:

Data are reported as mean±SD. After testing for normal distribution (Kolmogorov–Smirnov test), data were analysed using ANOVA with repeated-measures and the Newman-Keul's post-hoc test was used in the event of significance.

The effect size (ES) was calculated to assess meaningfulness of differences. Effect sizes of >0.8, 0.8-0.5, <0.5-0.2, and <0.2 were considered as large, moderate, small and trivial respectively ^[30]. Relationships between parameters were assessed using Pearson's product-moment correlation. The magnitude of the correlations was determined using the modified scale: trivial: r<0.1; low: 0.1-0.3; moderate: 0.3-0.5; high: 0.5-0.7; very high: 0.7-0.9; nearly perfect >0.9; and perfect: 1 ^[31].

P<0.05 was accepted as statistical significance. Statistical analyses were carried out with the SigmaStat 1.0 program (Jandel Scientific, San Rafael, US).

RESULTS

The maximal values determined during the maximal graded test of the players are showed in table 1.

Physiological parameters, blood lactate and RPE scores of the players determined during the 15s/15s test and HTE are presented in Table 2. As shown in Table 2, there were no significant differences between the 15s/15s exercise and HTE concerning peak HR, mean HR and the precent of peak HR of the players. In the same way, there were no significant differences concerning heart rate kinetics during the four sets of the two intermittent exercises, the HTE and the 15s/15s (Fig. 2). The relative VO₂ was significantly higher during HTE than during the 15s/15s exercise (P < 0.05).



Table 1: Physiological parameters determined at rest and during the maximal graded exercise testing (n=7)

HRrest	HR peak	[La ₀] _b	[La _{max}] _b	VO _{2max}	MAS
(beats.min ⁻¹)	(beats.min ⁻¹)	(mmol.L ⁻¹)	(mmol.L ⁻¹)	(mL.min ⁻¹ .kg ⁻¹)	(km.h ⁻¹)
63(16)	195(8)	2.2(0.4)	13.9(4.1)	58(6)	17.1(0.6)

HR: heart rate. MAS: maximal aerobic speed. $[La_0]_b$: lactate concentration measured at rest. $[La_{max}]_b$: lactate concentration measured 3 minutes after the end of the exercise

When recovery periods were excluded, the VO₂ and HR of the players during the 15s/15s exercise were around 46 mL/min/kg and 171 beats/min respectively which correspond to 80% of VO_{2peak} and 88% of HR_{peak}. For HTE these values were around 50 mL/min/kg (P<0.05) and 173 beats/min, which correspond to 87% of VO_{2peak} (P<0.05) and 89% of HR_{peak}. Total oxygen consumption in liter was significantly higher during the two first sets of the HTE compared to the 15s/15s (Fig. 3).

Blood lactate concentrations increased significantly in response to intermittent exercises and there was a significant difference between the values determined after the first set of the 15s/15s and HTE for all the players (p<0.05) (Table 2). Hence, as shown by the RPE score values, players perceived HTE more difficult than the 15s/15s exercise (p<0.05).

Nearly perfect correlation was observed between the total O_2 consumed during HTE and the 15s/15s exercise (r = 0.97; P<0.05).

DISCUSSION

The main purpose of this study was to compare the physiological and perception responses of two HIIE: 15s/15s at 120% of MAS and an integrated exercise on the Hoff track (HTE). Our results demonstrated that oxygen consumption and blood lactate concentrations compared to the 15s/15s. Surprisingly, they perceived HTE less intense than the 15s/15s test. Since it has been demonstrated that the amount of oxygen consumed during exercise could serve as a good criterion to judge the effectiveness of this exercise ^[24], the HTE appears to be more effective to increase aerobic fitness ^[17]. Hence it may provide more variety during training, combining physical and technical components.

From the methodological point of view, the choice to compare these two exercises was based on the training methods frequently used by fitness soccer coaches to develop aerobic endurance fitness of

Variable	Variables (n=7)	15s/15s	НТЕ
	Peak heart rate (beats/min)	187(8)	184 (9)
Heart Rate	Mean heart rate (beats/min)	156(9)	156 (11)
	Peak heart rate (%)	69.7(3.3)	69.9 (5.1)
	Absolute VO ₂ peak (L/min)	3.7(0.5)	3.9 (0.4)
VO ₂ peak	Relative VO ₂ peak (mL/min/kg)	53.3(3.32)	57.5 (3.2)
	Relative VO ₂ peak (mL/min/kgFFM)	62.5(4.2)	68.0 (4.5)
	Absolute VO ₂ peak (L/min)	2.49(0.34)	2.67 (0.30)*
Mean VO ₂	Relative VO ₂ peak (mL/min/kg)	36.8(1.9)	39.3 (2.3)*
	Relative VO ₂ peak (mL/min/kgFFM)	42.2(2.6)	45.9 (2.9)*
Total VO ₂ (L)		62.3(8.6)	66.8 (7.6)*
	Warm-up	4.6(1.7)	5.1 (1.5)
	Set 1	10.6(2.0)	12.5 (2.0)*
Blood Lactate (mmol/L)	Set 2	11.1(1.9)	11.5 (1.9)
	Set 3	12.1(3.8)	11.9 (2.7)
	End of exercise	8.4(2.6)	8.4 (2.3)
Rating of Perceived Exertion Score		13(1.8)	11.7 (1.4)*

 Table 2: Physiological parameters, blood lactate concentrations and RPE score determined during the 15s/15s and the HTE for all the players (n=7)

* Significantly different between the two intermittent exercises (P<0.05); VO₂: Oxygen consumption; FFM: Free Fatty Mass



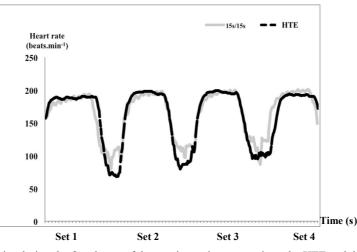


Fig. 2: Heart rate kinetics during the fourth sets of the two intermittent exercises, the HTE and the 15s/15s (n=7)

players. Hence, the choice was also based on the scientific data of the literature. In fact, it was demonstrated that the 15s/15s exercise induces a significant increase of VO_{2max}^[32]. Moreover, this type of exercise is more comparable to the efforts realized in soccer than continuous exercises or longer interval exercises.

During HTE, the values of HR attained by our players are comparable to previous studies using the same exercise ^[16,17]. These values indicated that this type of exercise induces higher solicitation of cardiovascular system. These measures are confirmed by the higher values of VO₂ determined during HTE which were around 87% VO_{2peak}. In their study, Hoff et

al $^{[16]}$ observed that this exercise was accomplished at 95.5 % HR_{max} and 91.7% VO_{2max} .

We hypothesized that the VO₂ will be higher during HTE than during the 15s/15s exercise. Our results support this hypothesis that the total amount of VO₂ was significantly higher during HTE than during the 15s/15s exercise despite similar HR values. These results can mainly be explained by the nature of the exercises. In fact, during the integrated exercise on the there are Hoff track, several accelerations, decelerations, turning and jumping which induced higher solicitation of muscular mass than the 15s/15s exercise and therefore a higher VO₂. However, these higher values of VO₂ were only observed during the

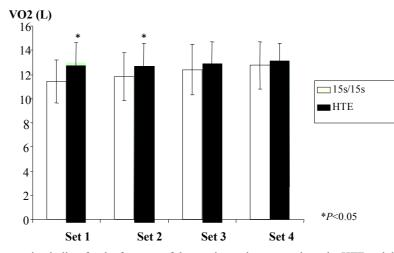


Fig. 3: Total oxygen consumption in liter for the four sets of the two intermittent exercises, the HTE and the 15s/15s (n=7)



first two sets of the exercises. These results can be explained by the duration of each set chosen in our study (*e.g.* 4 min). This duration is too short for the 15s/15s exercise to significantly increase VO₂ at the beginning of the exercise and longer duration may be needed ^[24]. Consequently, our results showed that the physiological solicitation is higher during HTE than during the 15s/15s exercise and particularly during the first two sets. This observation is confirmed by the blood lactate concentration, which was significantly higher only after the first set of HTE. This can be explained by the characteristics of this exercise in which more muscular mass is engaged and may be because more energy is provided by anaerobic pathway during the first set.

The players of our study perceived the 15s/15s exercise more difficult than HTE as indicated by the higher value of the RPE. This result is surprising since the players consume more O₂ and produce more lactate during HTE than during the 15s/15s exercise. Therefore, this result can be explained mainly by the fact that the integrated exercise as HTE is not perceived by the players as a physical exercise and may diminish a fatigue sensation.

Moreover, according to Hoff and Helgerud ^[13], ideally, endurance training for soccer players should be carried out using the ball, which may develop technical skills and keep the motivation at high level.

Our results demonstrate that oxygen consumption and blood lactate concentrations were higher during the Hoff track than during the 15s/15s (especially during the first set) in highly trained soccer players. Despite that, players perceived the Hoff track less difficult than 15s/15s test. Thus, the use of the Hoff track for aerobic training appears as an interesting alternative to develop endurance in soccer players. However, fitness coaches have had to propose this Hoff track far from the soccer game because it may induce more anaerobic participation to the energy production. Moreover, this type of integrated exercise might raise different problems in terms of the subjects and coaches' control of intensity, control of the ball etc. that might influence training execution and response.

Limitations, practical applications and future research: The major limitation of our study was the small number of participants (only 7 players), which

did not allow us to be more affirmative. In addition, the small number of players did not allow us to examine the physiological responses of the 15s/15s and HTE according to playing positions.

The information provided by this study results support the already reported notion of training prescription specificity for endurance. Soccer strength and conditioning coaches should elaborate different programs and sessions to increase aerobic fitness of soccer players. They can use high aerobic intermittent exercises such as 15s/15s, integrated exercise such as the Hoff track or small-side games.

Further research is needed in this topic. For example, conducting a longitudinal study in high-level soccer players to investigate which kind of exercise is more effective in improving endurance fitness. Hence, it will be interesting to investigate the level of recovery after these types of training exercises and the mechanisms involved. This will allow us to program this type of training with more accuracy and pertinence.

CONCLUSION

Our study demonstrated clearly that the integrated exercise such as HTE induces higher physiological solicitation than do the15s/15s exercise. Thus, higher physiological load could be obtained by using this type of a specifically designed soccer track where the subjects dribble the soccer ball instead of regular running. Moreover, the players perceive this exercise as less intense.

ACKNOWLEDGMENTS

The authors would like to thank all the players for their coach's participation. The study protocol was conducted in accordance with the *Code of Ethics of the World Medical Association* (Declaration of Helsinki) and with the guidelines of the Ethical Committee of Rennes 2, which had approved the experimental protocol, and the procedures involved.

Conflict of interests: None



REFERENCES

- [1] Bangsbo J. The physiology of soccer--with special reference to intense intermittent exercise. Acta Physiol Scand Suppl 1994;619:1-155.
- [2] Stolen T, Chamari, K, Castagna C, et al. Physiology of soccer: an update. Sports Med 2005;35:501-36.
- [3] Mohr M, Krustrup P, Bangsbo J. Match performance of high-standard soccer players with special reference to development of fatigue. J Sports Sci 2003;21:519-28.
- [4] Di Salvo V, Baron R, Tschan H, et al. Performance characteristics according to playing position in elite soccer. *Int J Sports Med* 2007; 28:222-7.
- [5] Vigne G, Gaudino C, Rogowski I, et al. Activity profile in elite italian soccer team. Int J Sports Med 2010;31:304-10.
- [6] Helgerud J, Engen LC, Wisloff U, et al. Aerobic endurance training improves soccer performance. *Med Sci Sports Exerc* 2001;33:1925-31.
- [7] Iaia FM, Rampinini E, Bangsbo J. High intensity training in football. Int J Sport Physiol Perform 2009;4:291-306.
- [8] Smaros G. Energy usage during a football match. In: Vecciet L (ed). Proceedings of the 1st International Congress on Sports Medicine Applied to Football. Rome: D Guanillo, 1980.
- [9] Rampinini E, Sassi A, Morelli A, et al. Repeated-sprint ability in professional and amateur soccer players. *Appl Physiol Nutr Metab* 2009;34:1048-54.
- [10] Apor P. Successful formulae for fitness training. In: Reilly T, Lees A, Davis K, et al (eds). Science and Football London: E & FN Spon. 1988.
- [11] Wisloff U, Helgerud J, Hoff J. Strength and endurance of elite soccer players. Med Sci Sports Exerc 1998;30:462-7.
- [12] Dupont G, Millet GP, Guinhouya C, et al. Relationship between oxygen uptake kinetics and performance in repeated running sprints. Eur J Appl Physiol 2005;95:27-34.
- [13] Hoff J, Helgerud J. Endurance and strength training for soccer players: physiological considerations. Sports Med 2004;34:165-80.
- [14] Dellal A, Chamari K, Pintus A, et al. Heart rate responses during small-sided games and short intermittent running training in elite soccer players: a comparative study. J Strength Cond Res 2008;22:1449-57.
- [15] Hill-Haas, SV, Dawson B, Impellizzeri FM, et al. Physiology of small-sided games training in football: a systematic review. Sports Med 2011;41:199-220.
- [16] Hoff J, Wisloff U, Engen LC, et al. Soccer specific aerobic endurance training. Br J Sports Med 2002;36:218-21.
- [17] McMillan K, Helgerud J, Macdonald, et al. Physiological adaptations to soccer specific endurance training in professional youth soccer players. Br J Sports Med 2005;39:273-7.
- [18] Chamari K, Hachana Y, Kaouech F, et al. Endurance training and testing with the ball in young elite soccer players. *Br J Sports Med* 2005;39:24-8.
- [19] Kemi OJ, Hoff J, Engen LC, et al. Soccer specific testing of maximal oxygen uptake. J Sports Med Phys Fitness 2003;43:139-44.
- [20] Wenger HA, Bell GJ. The interactions of intensity, frequency and duration of exercise training in altering cardiorespiratory fitness. Sports Med 1986;3:346-56.
- [21] Robinson DM, Robinson SM, Hume PA, et al. Training intensity of elite male distance runners. *Med Sci Sports Exerc* 1991;23:1078-82.
- [22] Tabata I, Nishimura K, Kouzaki M, et al.. Effects of moderate-intensity endurance and high-intensity intermittent training on anaerobic capacity and VO₂max. *Med Sci Sports Exerc* 1996;28:1327-30.
- [23] Jones AM, Carter H. The effect of endurance training on parameters of aerobic fitness. *Sports Med* 2000;29:373-86.
- [24] Thevenet D, Tardieu M, Zouhal H, et al. Influence of exercise intensity on time spent at high percentage of maximal oxygen uptake during an intermittent session in young endurance-trained athletes. *Eur J Appl Physiol* 2007;102:19-26.
- [25] Durnin JV, and Rahaman MM. The assessment of the amount of fat in the human body from measurements of skinfold thickness. Br J Nutr 1967;21:681-9.
- [26] Olson TP, Tracy JE, Dengel DR. Validity of a low flow Pneumotach and Portable Metabolic System for measurement of basal metabolic rate. *Med Sci Sports Exerc* 2003;35:143.
- [27] Kautza BC, Kastello GM, Sothmann MS. Validation of MedGraphics VO₂₀₀₀ Portable Metabolic Analyzer and a modified Pneumotachometer. *Med Sci Sports Exerc* 2004;36:s222.
- [28] Cazorla G, and Léger L. Comment évaluer et développer vos capacités aérobies. Epreuves de course navette et épreuve Vameval. Eds AREAPS, Bordeaux, 1993.
- [29] Impellizzeri FM, Rampinini E, Coutts AJ, et al. Use of RPE-based training load in soccer. Med Sci Sports Exerc 2004;36:1042-7.
- [30] Cohen J. Statistical Power Analysis for the Behavioral Sciences. 2nd ed. Hillsdale, NJ: Lawrence Erlbaum Associates. 1988.
- [31] Hopkins WG. A scale of magnitudes for effect statistics. Available at: http://www.sportsci.org/resource/stats/index.html. Access date: Dec 2009.
- [32] Helgerud J, Hoydal K, Wang E, et al. Aerobic high-intensity intervals improve VO_{2max} more than moderate training. *Med Sci Sports Exer* 2007;39:665-71.