Original Article

Synthesis and Anticancer Activity Assay of Novel Chalcone-Sulfonamide Derivatives

Ahmad Pesaran Seiied Bonakdar^a, Farzane Vafaei^b, Mahbobeh Farokhpour^b, Mohammad Hossein Nasr Esfahani^c and Ahmad Reza Massah^a

^aDepartment of Chemistry, Shahreza Branch, Islamic Azad University, 86145–311, Shahreza, Iran. ^bDepartment of Pharmacy, Shahreza Branch, Islamic Azad University, 86145– 311, Shahreza, Iran. ^cRoyan Institute, Isfahan branch.

Abstract

Today Cancer remains to be one of the most deadly diseases in the world. Due to the potential anticancer activity of the chalcone and sulfonamide moieties, five novel hybrid compounds containing both structures have been designed and synthesized in 3 steps. The synthesized compounds were established on the basis of IR, ¹H NMR, ¹³C NMR spectral data, and elemental analysis and also they were screened for *in-vitro* anticancer activity on human breast cancer cell line MCF-7. Among them, (E)–2–methoxy–N–(4–methoxyphenyl)–5–(3–(4–nitrophenyl) acryloyl) benzene sulfonamide (4) showed the most potent anticancer activity against MCF-7 cell line.

Keywords: Anticancer activity; Chalcone; Sulfonamide.

Introduction

Chalcones, or 1,3–diaryl–2–propen–1–ones; one of the major classes of natural products with widespread distribution in spices, tea, fruits and vegetables have been recently subject of great interest for their pharmacological activities. Chalcones have been reported to posses many useful properties like anticancer (1), antibacterial (2), antifungal (3), anti–inflammatory (4), antimalarial (5), and anti–diabetic activity (6).

Moreover, sulfonamide derivatives belong to the most important structural classes of drug molecules. Sulfonamides possess many biological activities such as anticancer (7), antibacterial (8), and antimalarial (9).

Literature on anticancer chalcones highlights the employment of molecular

hybridization through conjugation with other pharmacologically interesting scaffolds for enhancement of anticancer properties. In continuation to extend our research on the synthesis and biological study of sulfonamide derivatives (10, 11), in the present study, we report the synthesis of a series of newly hybrid molecules by combining the structural features of chalcones and sulfonamides (Scheme 1) to test their anticancer activity.

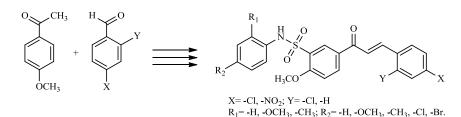
Experimental

Materials and measurements

All chemicals were purchased from Merck and Fluka chemical companies. Melting points were taken in open capillary tubes and are uncorrected. Infrared spectra were recorded on a Perkin–Elmer V IR spectrophotometer. ¹H NMR and ¹³C NMR spectra were recorded CDCl₃ on Bruker NMR spectrometers at 400 and 500, 100

^{*} Corresponding author:

E-mail: Massah@iaush.ac.ir



Scheme 1. Synthesis of Chalcone sulfonamides.

and 125 MHz, respectively. Elemental analysis was carried out using Elemental Analyzer for CHN (Perkin Elmer). All reactions were conducted open to the atmosphere and the yields refer to the isolated products.

Chemistry

General procedure for synthesis of chalcone derivatives (2a-2c)

Chalcones (2a-2c) were prepared by base catalyzed condensation reaction. To a mixture of 4-methoxy acetophenone (13 mmol) and aromatic aldehydes (13 mmol) in ethanol, a solution of potassium hydroxide (40%, 20 mL) were added dropwise over 2-3 min under constant stirring using magnetic stirrer. The reaction mixture was stirred at 35 ± 2 °C for 4.5-5.0 h. The temperature of the process was maintained at 35 ± 2 °C by water batch. The progress of the reaction was monitored by TLC, in 70% n-hexane/30% ethyl acetate mixture. After completion of the reaction, the mixture was poured into chilled water (100 mL) and was neutralized with hydrochloric acid. The temperature of the chilled water was in the range of 2-5 °C. The product was filtered, dried at 60 °C for 4 h and recrystallized from ethanol.

General procedure for synthesis of chalcone sulfonyl chloride derivatives (3a–3c)

Cold chlorosulfonic acid (9 mmol) was added to compound 2a–2c (1 mmol), with stirring for 1h while maintaining the temperature at 0–5 °C. The reaction mixture was stirred at 35–37 °C for 1h. The progress of the reaction was monitored by TLC. After completion of the reaction, the mixture was cooled to 0–5 °C and poured into ice water gradually with vigorous stirring. The crystalline product was separated by filtration. General procedure for the synthesis of chalcone sulfonamide derivatives (4–8)

An amine (1 mmol) and anhydrous K_2CO_3 (4 mmol) were ground together into fine powder in a mortar and chalcone sulfonyl chloride derivatives (1 mmol) was added under vigorous stirring with a magnetic stirrer at room temperature. The progress of the reaction was monitored by TLC until the conversion of amine was completed. In all cases the crude products showed one spot on TLC. Upon completion of the reaction, water was added and the mixture was stirred for a few minutes. The precipitate was collected by filtration, washed with water, dried and crystallized from ethanol.

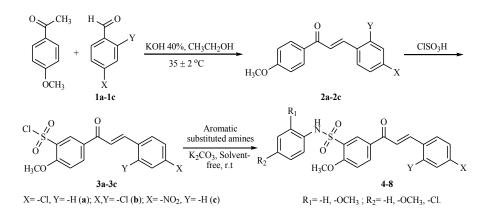
Anticancer activity

All the target compounds 4-8 were evaluated for their anticancer activity against MCF-7 cells by MTS assay; DMSO was used as a vehicle. For comparison of the anticancer activity, Tamoxifen was used as the reference agent.

Results and Discussion

Chemistry

The synthesis of chalcone sulfonamide derivatives 4–8 followed the general pathway outlined in Scheme 2. Firstly, the chalcones were synthesized by Claisen–Schmidt condensation reaction of aromatic aldehydes with 4–methoxy acetophenone (1:1), using 40% potassium hydroxide as a base in ethanol. Then, compounds 2a–2c reacted with chlorosulfonic acid at 0–5 °C to give the corresponding sulfonyl chlorides. Finally, the reaction of chalcone sulfonyl chlorides (3a–3c) with aromatic substituted amines in the presence of K_2CO_3 produced chalcone sulfonamides in 79-89% yield under



Scheme 2. Synthetic route for target compounds 4-8

solvent-free conditions (12).

Our results indicate that in general, the synthesis of chalcone sulfonamide derivatives from the corresponding sulfonyl chlorides proceeds in the absence of solvent, with good yields and high purity in relatively short reaction times and according to the principles of green chemistry (Tables 1).

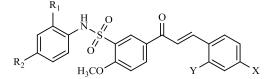
In-vitro anticancer activity

The results of anticancer evaluation after 3 days are summarized in Table 1. A careful study revealed that most of the tested compounds showed anticancer activity less than Tamoxifen

except compound 4. This chalcone sulfonamides containing 4–nitrophenyl and aryl sulfonamide group substituted with 4-methoxy (4) showed better anticancer activity than others. Compound 3 showed no anticancer activity.

Conclusion

In conclusion, we synthesized a number of novel chalcone sulfonamide derivatives by the reaction of chalcone sulfonyl chlorides with different aromatic substituted amines in the presence of K_2CO_3 under solvent-free conditions at room temperature. All the newly



5							
Compound	X	Y	R ₁	R ₂	Time (min)	Yield ^a (%)	IC ₅₀ (micro molar)
4	NO ₂	Н	Н	OCH ₃	30	78	2.5
5	NO ₂	Н	OCH ₃	Н	35	76	14
6	NO ₂	Н	Н	Cl	45	79	-
7	Cl	Cl	Н	OCH ₃	25	87	7.5
8	Cl	Cl	OCH ₃	Н	30	86	7.5
Tamoxifen							6.5

 Table 1. Synthesis and anticancer evaluation of new chalcone sulfonamides 4–8.

^aIsolated yield

synthesized compounds were assayed for their *in-vitro* anticancer activity against MCF-7. Data obtained indicated that compound **4** exhibited the most potent anticancer activity. More research in this area is in progress.

Acknowledgments

We appreciate financial support of Shahreza Branch, Islamic Azad University (IAUSH) Research Council and also Royan Institute, Isfahan branch.

References

- Syam S, Abdelwahab SI, Al–Mamary MA and Mohan S. Synthesis of chalcones with anticancer activities. *Molecules* (2012) 17: 6179–95.
- (2) Nielsen SF, Boesen T, Larsen M, Schønning K and Kromann H. Antibacterial chalcones-bioisosteric replacement of the 4'-hydroxy. *Bioorg. Med. Chem.* (2004) 12: 3047–54.
- (3) Lahtchev KL, Batovska DI, Parushev SP, Ubiyvovk VM and Sibirny AA. Antifungal activity of chalcones: A mechanistic study using various yeast strains. *Eur. J. Med. Chem.* (2008) 43: 2220–8
- (4) Yadav HL, Gupta P, Pawar RS, Singour PK and Patil UK. Synthesis and biological evaluation of antiinflammatory activity of 1,3 diphenyl propenone derivatives. *Med. Chem. Res.* (2011) 20: 461–5.
- (5) Motta LF, Gaudio AC and Takahata Y. Quantitative structure-activity relationships of a series of chalcone derivatives (1,3–Diphenyl–2–propen–1–one) as anti plasmodium falciparum agents (anti malaria agents). *Internet Electron J. Mol. Des.* (2006) 5: 555–69.

- (6) Hsieh CT, Hsieh TJ, El–Shazly M, Chuang DW, Tsai YH, Yen CT, Wu SF, Wu YC and Chang FR. Synthesis of chalcone derivatives as potential anti–diabetic agents. *Bioorg. Med. Chem. Lett.* (2012) 22: 3912–5
- (7) Supuran CT, Casini A and Scozzafava A. Protease inhibitors of the sulfonamide type: anticancer, antiinfammatory, and antiviral agents. *Med. Res. Rev.* (2003) 23: 535–58.
- (8) Massah AR, Adibi H, Khodarahmi R, Abiri R, Majnooni MB, Shahidi S, Asadi B, Mehrabi M and Zolfigol MB. Synthesis, in vitro antibacterial and carbonic anhydrase II inhibitory activities of *N*-acylsulfonamides using silica sulfuric acid as an efficient catalyst under both solvent-free and heterogeneous conditions. *Bioorg. Med. Chem.* (2008) 16: 5465–72.
- (9) Ryckebusch A, Dèprez–Poulain R, Debreu–Fontaine MA, Vandaele R, Mouray E, Grellier P and Sergheraerta C. Parallel synthesis and anti–malarial activity of a sulfonamide library. *Bioorg. Med. Chem. Lett.* (2002) 12: 2595–8.
- (10) Massah AR, Asadi B, Hoseinpour M, Molseghi A, Kalbasi RJ and Javaherian Naghash H. A novel and efficient solvent-free and heterogeneous method for the synthesis of primary, secondary and bis-*N*acylsulfonamides using metal hydrogen sulfate catalysts. *Tetrahedron* (2009) 65: 7696–705
- (11) Massah AR, Dabagh M, Shahidi S, Javaherian Naghash H, Momeni AR and Aliyan H. P₂O₅/SiO₂ as an efficient and recyclable catalyst for *N*-Acylation of sulfonamides under heterogeneous and solvent-free conditions. *J. Iran. Chem. Soc.* (2009) 6: 405–11.
- (12) Massah AR, Kazemi F, Azadi D, Farzane Sh, Aliyan H, Javaherian Naghash H and Momeni AR. A mild and chemoselective solvent–free method for the synthesis of *N*–Aryl and *N*–Alkylsulfonamides. *Lett. Org. Chem.* (2006) 3: 235–41

This article is available online at http://www.ijpr.ir