# Oral Diphenhydramine-Midazolam Versus Oral Diphenhydramine for Pediatric Sedation in the Emergency Department

Samad EJ Golzari<sup>1</sup>; Kavous Shahsavari Nia<sup>2</sup>; Majid Sabahi<sup>3,4</sup>; Hassan Soleimanpour<sup>5,\*</sup>; Ata Mahmoodpoor<sup>6</sup>; Saeid Safari<sup>7</sup>; Nooshin Milanchian<sup>8</sup>

<sup>1</sup>Medical Philosophy and History Research Center, Tabriz University of Medical Sciences, Tabriz, IR Iran

Emergency Medicine Department, Tabriz University of Medical Sciences, Tabriz, IR Iran Heart and Stroke Foundation of Canada, Ottawa, Canada

<sup>4</sup>Sunny Brook Hospital, University of Toronto, Toronto, Canada
<sup>5</sup>Cardiovascular Research Center, Tabriz University of Medical Sciences, Tabriz, IR Iran

Anesthesiology Department, Tabriz University of Medical Sciences, Tabriz, IR Iran <sup>7</sup>Department of Anesthesiology and Critical Care, Iran University of Medical Sciences, Tehran, IR Iran

<sup>8</sup>Bone Research Center, Endocrine Section, Imam Reza Medical Research and Training Hospital, Tabriz, IR Iran

\*Corresponding author; Hassan Soleimanpour, Cardiovascular Research Center, Tabriz University of Medical Sciences, Tabriz, IR Iran, Tel: +98-9141164134, Fax; +98-4113352078, E-mail: soleimanpourh@tbzmed.ac.ir

Received: February 1, 2014; Revised: February 16, 2014; Accepted: February 23, 2014

Background: Sedation is defined as the attenuation of CNS reflexes following usage of some medications; this can be used to provide patient comfort with no undesirable loss of consciousness.

Objectives: This study focused on the efficacy of oral diphenhydramine-midazolam versus oral diphenhydramine for pediatric sedation in the emergency department.

Patients and Methods: One hundred children up to 13 years, referred to the emergency department for suturing their wounds, were randomized into two groups. Group I received 1.25 mg/kg diphenhydramine and group II received 1.25 mg/kg diphenhydramine plus 0.5 mg/kg midazolam, orally. Later, the drug compliance and anxiety were categorized. Child behavior patterns such as crying, consciousness and movement were recorded. Two weeks after discharge, subjects were followed-up for any experience of complication.

**Results:** The maximum time to achieve the optimal sedation was  $16.13 \pm 4.78$  minutes in group I and  $7.1 \pm 2.49$  minutes in group II (P < 0.0001). Behavior study of the children was obtained by phone calls to their parents 2 weeks after discharge; restlessness and insomnia were less frequently seen in group II in comparison with group I (P < 0.0001)

Conclusions: Combination of diphenhydramine-midazolam in comparison with only diphenhydramine, provides a higher quality of sedation, with fewer complications before diagnostic and therapeutic procedures in children.

Keywords: Diphenhydramine; Midazolam; Sedation; Children; Emergency Service, Hospital

### 1. Background

Sedation is defined as reducing patient's awareness in order to diminish anxiety and physical stimulation sensation. Depth of sedation varies in a wide spectrum from mild sedation to complete anesthesia (1, 2). This can be achieved by administration of pharmacological or nonpharmacological methods, both of which could be considered for management and control of restlessness or anxiety in patients in the emergency room (ER) (2). Nonpharmacological methods include different approaches such as providing silent and relaxing environment, hypnotism, cognitive behavior therapy, etc. Pharmacological method consists of applying sedative, antiepileptic and analgesic agents (3). Naturally, there are different

medications to induce sedation in pediatrics in the ER, including single drugs or combination of multiple medications. Nevertheless, there is still tendency to discover a novel medication for obtaining more appropriate and deeper sedation with fewer side effects (2). Early sedation in pediatric patients prevents them from experiencing psychological difficulties during physical examination or any procedure in the ER (2, 3). Medications could be administered via oral, intravenous (IV), intramuscular (IM) and subcutaneous (SC) routes or as aerosols; however, the easiest and most common route is oral (2).

Among the important roles of any emergency physician are optimizing the pediatric patients' convenience, maximizing their comfort level, and reducing the side effects of sedatives as much as possible (2-4). There are very few

#### Implication for health policy/practice/research/medical education:

Early sedation in pediatric patients prevents children from experiencing psychological difficulties during physical examination or any procedure in the ER. This study focused on the efficacy of oral diphenhydramine-midazolam versus oral diphenhydramine for pediatric sedation in the emergency department.

Copyright © 2014, Iranian Society of Pediatrics. This is an open-access article distributed under the terms of the Creative Commons Attribution License, which permits unrestricted use, distribution, and reproduction in any medium, provided the original work is properly cited.

studies on the administration of sedation in pediatrics by anesthesiologists before 1980 (3, 4). Charles and Theodor warned about the careless usage of sedation drugs, which could increase morbidity and mortality (4). That is why, the variety of medical associations such as anesthesiology, pediatrics, emergency medicine and pediatrics' dentists in the United States, up to 12 societies, have their own recommendations for administration of sedatives (5-7).

### 2. Objectives

The present study was designed to assess the effectiveness of oral diphenhydramine-midazolam versus oral diphenhydramine administration for pediatric sedation in the ER.

# 3. Patients and Methods

After obtaining written informed consents from the parents of the children, we selected 100 infants, toddlers and children up to 13 years, referred to Imam Reza Hospital, Tabriz, Iran for suturing their wounds. The exclusion criteria were as follows: Refusal by parents, known allergy, underlying coexisting diseases such as convulsion, mental retardation, known psychological diseases, patients with adenoid hypertrophy, flu or common cold, deep injury with suspicious tendons cut or neurovascular damage, multiple trauma, decreased level of consciousness (GCS < 15), patients with lower-extremity ulcers, mucosal ulcers, wounds larger than 4 centimeters or with the depth of more than 0.5 centimeters. The sample volume was calculated using the following formula:

 $N = z^2 p (1 - p) / d^2$ 

z = 1.96, P = 0.9

False estimation of 10% was suggested during the sedation induction. A sample volume of 35 patients was calculated which was considered 50 in this study. This study was double blind, incidental and prospective, and sampling was confidential and randomized. Patients were randomly divided to two equal subgroups of I and II, each of which containing 50 subjects by picking a ballot. Group I received 1.25 mg/kg diphenhydramine (Darou-Pakhsh 60 mL Syrup, Tehran, Iran) and group II received 1.25 mg/kg diphenhydramine plus 0.5 mg/kg midazolam (Aburaihan 5 mg/mL Amp, Tehran, Iran) orally. We add 20 cc of fruit juice to both groups' medications to improve their taste and administered them using a cup or syringe. The drug compliance and anxiety were categorized as follows:

1) No problem, 2) Some persuasion needed, 3) Difficult. After the drug administration, we asked the parents to lay down their children on the bed. Oxygen was applied either by nasal cannula or facial mask and the level of conscious and vital signs were monitored continuously. In the cases that needed local anesthesia, we selected those with the anxiety scores of more than one. Lidocaine 4% spray was applied before the injection of lidocaine. Lidocaine injection was repeated if the depth of sedation was scored less than four (45 minutes after starting oral sedation). Child behavior patterns such as crying, consciousness and movement were recorder by other staff based on the Houpt scale. An emergency medicine specialist prepared all medications in the ER; while, administration and filling out the forms were performed by a third specialist blinded to the types and dosages of medications. Pulse oximetry (Oxypleth Novametrix Medical System Inc. Wallingford, CT, USA) was used to monitor the patients' oxygenation. Two weeks after the discharge, we called the parents and followed any possible experience of complications such restlessness, insomnia, nightmare, enuresis, grouch, disobedience, or separation anxiety within this period. Statistical analysis was performed by SPSS version 17.01 (SPSS Inc., Chicago, Illinois) and relevant variants were assessed by chi-square and Mann-Whitney tests. P value < 0.05 was considered statistically significant. Flow diagram of the study is shown in Figure 1.

# 4. Results

There was no significant difference regarding gender or age between both groups. Nearly 70% of all subjects in both groups were males and 30% were females (Figure 2). The average age was 4.9 years in group I and 5.5 years ingroup II. There was no significant statistical difference regarding the drug compliance (P = 0.4) (Figure 3). In group I, none of the patients reached to even 2nd or 3rd levels of sedation depth within the first 5 minutes. Only 32.3% of group I members reached to the 2nd and 3rd levels of sedation after of 10 minutes. In group II, 58% of patients in 5 minutes and 42% in 10 minutes reached to the 2nd and 3rd levels of sedation after of 10 minutes. The maximum time to achieve the optimal sedation was  $16.13 \pm 4.78$ minutes in group I and 7.1  $\pm$  2.49 minutes in group II (P < 0.0001). Behavior study of the children was obtained by phone calls to their parents 2 weeks after the discharge; restlessness and insomnia were less frequently seen in group II in comparison with group I (P < 0.0001) (Table 1).

### 5. Discussion

Experiencing anxiety and fear prior to any medical procedure, particularly in children, could entirely affect the procedure. Any probable further damage could be decreased by reducing the stress and anxiety (8, 9). It has been well-studied that tranquilizers and sedatives are also of analgesic effects to some extent. However, to choose the most appropriate option, not only the sedation efficiency but also side effects or contraindications of the drugs should be considered. Most of the previouslyperformed studies focused on either single drug or multiple drug combinations such as ketamine, midazolam, atropine, diphenhydramine, glycopyrrolate, meperidin and fentanyl; in these studies, the administration route was either oral or IV(10).

Diphenhydramine, prescribed as a hypnotic-sedative agent, also has antihistaminic and anticholinergic effects. Paul and Jason compared the efficiency of oral midazolam and ketamine for inducing sedation in children before suturing their wounds; it was shown that ketamine was superior to midazolam and children who received ketamine tolerated the local anesthesia before the procedure much better than the ones received midazolam (7). In a similar study, Cengiz et al. compared the sedative effects of diphenhydramine-midazolam with single midazolam before MRI in children. In this study, deeper sedation onset was obtained much earlier in combination induction. In contrast, the children receiving single midazolam had lower and inadequate sedation levels. Nonetheless, in contrast with our study, there was no significant difference for sedation onset in both groups. Similar to our study, Cengiz et al. showed that diphenhydramine-midazolam had much more sedative properties in comparison with single midazolam in children before MRI, and it seemed that the combination medication had fewer side effects as well (11).

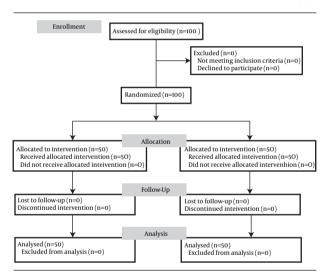
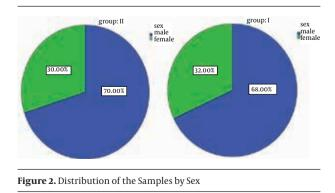


Figure 1. Flow Diagram of the Study



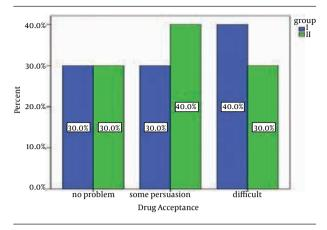


Figure 3. Drug Acceptance in Both Groups

**Table 1.** Behavioral Study on the Children via Phone Calls to Their Parents 2 Weeks After Their Discharge From Hospital <sup>a</sup>, <sup>b</sup>, <sup>c</sup>

		0	1 , ,
Behavior	Yes	No	P Value
Restlessness			< 0.0001
Group I	30 (60)	20(40)	
Group II	10 (20)	40(80)	
Insomnia			< 0.0001
Group I	20(40)	30 (60)	
Group II	4(8)	46 (92)	
Nightmare			NA
Group I	0(0)	50 (100)	
Group II	0(0)	50 (100)	
Enuresis			NA
Group I	0(0)	50 (100)	
Group II	1(2)	49 (98)	
Immoral			NA
Group I	0(0)	50 (100)	
Group II	0(0)	50 (100)	
Anorexia			0.47
Group I	13 (26)	37(74)	
Group II	10 (20)	40 (80)	
Impatience			NA
Group I	2(4)	48 (96)	
Group II	0(0)	50 (100)	
Separation Anxiety			NA
Group I	0(0)	50 (100)	
Group II	0(0)	50 (100)	
a Abbreviation: NA, not available.			

<sup>b</sup> Data are presented as No. (%).

<sup>C</sup> Group I received 1.25 mg/kg diphenhydramine; group II received 1.25 mg/kg diphenhydramine plus 0.5 mg/kg midazolam.

In a study performed by Warner et al. combination of strawberry-flavored midazolam and ketamine, 20 minutes before operation in children aged 1 - 5 years, significantly reduced their stress and anxiety before general anesthesia (12). Munro et al. also showed that combination of midazolam and ketamine had noticeable impact on sedation of children before procedures with no significant side effect (13). In addition, in a study performed on maxillofacial surgeries, it was suggested that administration of ketamine, midazolam or glycopyrrolate before minor facial surgeries was associated with considerable effects in children; in addition, dysphoria and muscle rigidity, induced by ketamine, could be controlled by midazolam administration (14). In a study by Weber et al. it was revealed that intranasal administration of ketaminemidazolam prepared relaxed condition for the preschool children before general anesthesia (15). Most studies have highlighted the fact that combination medication has been more efficient in sedation of children compared to a single agent. Although some studies such as Younge et al. (7) or Taghiporanvari et al. (9) showed that sedation induced by midazolam as a single agent could be less efficient compared to other agents, other studies have suggested that combination of midazolam with other sedatives could play a central role in inducing sedation in children.

Our result also showed that diphenhydramine-midazolam is more significantly efficient in comparison with single diphenhydramine in reducing pain. Eskandarian et al. assessed the effect of midazolam-ketamine on behavior changes compared with midazolam-hydroxyzine for dental procedures (2). Similar to our study, ketaminemidazolam could control the movement in children successfully. Ketamine-midazolam, in comparison with hydroxyzine-midazolam, more efficiently induced hypnosis, controlled crying and body movement, and assessed the child's behavior. Our study showed that diphenhydramine-midazolam was more advantageous over single diphenhydramine in inducing sedation in children.

Overall, it could be concluded that diphenhydraminemidazolam could act as an appropriate medication to induce sedation in children in ER prior to numerous procedures. Combination of diphenhydramine-midazolam in comparison with single diphenhydramine provided higher quality of sedation, with fewer complications before diagnostic and therapeutic procedures in children.

# Acknowledgements

The authors are grateful to all children and their parents who participated in the study, in addition to data collectors, supervisors, and administrative staff of the Emergency Department of Imam Reza Hospital, Tabriz, Iran.

# **Authors' contributions**

All authors read and approved the manuscript. Samad EJ Golzari, Hassan Soleimanpour, Kavous Shahsavari Nia, Majid Sabahi and Ata Mahmoodpoor performed the data collection, literature review, and drafting the manuscript. Saeid Safari and Nooshin Milanchian undertook the major parts of the study design and performed the statistical analysis.

# **Financial Disclosure**

The authors declared no financial disclosure.

# **Funding/Support**

This article was not supported by any funding organization.

#### References

- Soleimanpour H, Gholipouri C, Salarilak S, Raoufi P, Vahidi RG, Rouhi AJ, et al. Emergency department patient satisfaction survey in Imam Reza Hospital, Tabriz, Iran. Int J Emerg Med. 2011;4:2.
- Eskandarian T, Maghsoudi S, Eftekharian H. Clinical evaluation of the effects of two types of oral combination of midazolam in sedating pediatric dental patients. J Dent Shiraz Univ Med Sci. 2010;11(1).
- Atkinson P, Chesters A, Heinz P. Pain management and sedation for children in the emergency department. *BMJ*. 2009;**339**:b4234.
- Cravero JP, Blike GT. Review of pediatric sedation. Anesth Analg. 2004;99(5):1355–64.
- 5. Krauss B, Green SM. Sedation and analgesia for procedures in children. N Engl J Med. 2000;**342**(13):938–45.
- Gutstein HB, Johnson KL, Heard MB, Gregory GA. Oral ketamine preanesthetic medication in children. *Anesthesiology*. 1992;**76**(1):28–33.
- Younge PA, Kendall JM. Sedation for children requiring wound repair: a randomised controlled double blind comparison of oral midazolam and oral ketamine. *Emerg Med J.* 2001;18(1):30–3.
- Pisalchaiyong T, Trairatvorakul C, Jirakijja J, Yuktarnonda W. Comparison of the effectiveness of oral diazepam and midazolam for the sedation of autistic patients during dental treatment. *Pediatr Dent.* 2005;27(3):198–206.
- Taghiporanvari Z, Sheibani S, Imani F, Sheibani S. Comparison of three oral premedication dextrometorphan, diphenhydramine and midazolam in pediatric eye exam under anesthesia. *Anesth Pain*. 2011;2(5):9–17.
- 10. Anderson K, Weismann S. Non pharmacologic methods of analgesia and sedation. *Clin Pediatr Emerg Med.* 2007;8:24–8.
- 11. Cengiz M, Baysal Z, Ganidagli S. Oral sedation with midazolam and diphenhydramine compared with midazolam alone in children undergoing magnetic resonance imaging. *Paediatr Anaesth.* 2006;**16**(6):621–6.
- Warner DL, Cabaret J, Velling D. Ketamine plus midazolam, a most effective paediatric oral premedicant. *Paediatr Anaesth*. 1995;5(5):293-5.
- Munro A, Machonochie I. Midazolam or ketamine for procedural sedation of children in the emergency department. *Emerg Med J.* 2007;24(8):579–80.
- Pruitt JW, Goldwasser MS, Sabol SR, Prstojevich SJ. Intramuscular ketamine, midazolam, and glycopyrrolate for pediatric sedation in the emergency department. J Oral Maxillofac Surg. 1995;53(1):13-7.
- Weber F, Wulf H, el Saeidi G. Premedication with nasal s-ketamine and midazolam provides good conditions for induction of anesthesia in preschool children. *Can J Anaesth.* 2003;**50**(5):470–5.